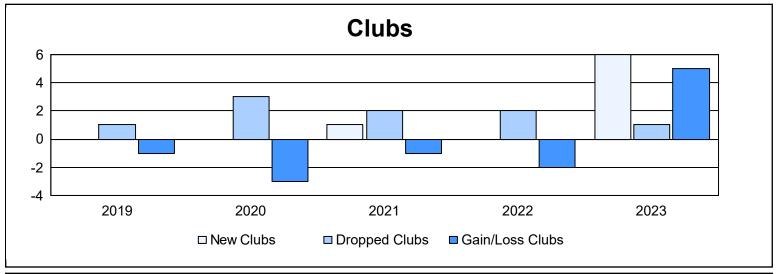
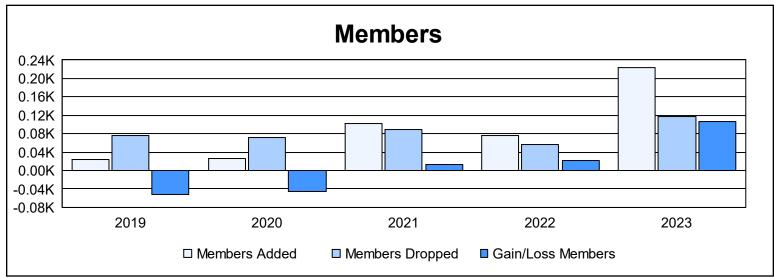
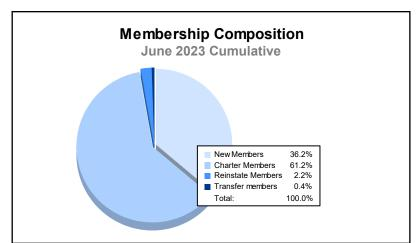
District T 2

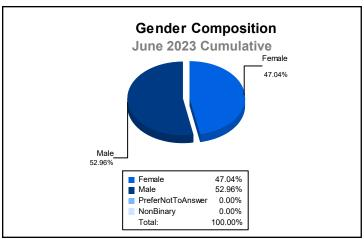
As of June 2023 Cumulative

| Year | New Clubs | Dropped Clubs | Gain/ Loss Clubs | New Members | Charter Members | Reinstate Members | Transfer Members | Total Member Added | Total Members Dropped | Gain/ Loss Members |
|-----------|--------------|------------------|------------------------|----------------|--------------------|----------------------|---------------------|--------------------------|-----------------------------|--------------------------|
| 2018-2019 | 0 | 1 | -1 | 16 | 1 | 3 | 3 | 23 | 75 | -52 |
| 2019-2020 | 0 | 3 | -3 | 15 | 3 | 1 | 6 | 25 | 71 | -46 |
| 2020-2021 | 1 | 2 | -1 | 58 | 25 | 10 | 9 | 102 | 88 | 14 |
| 2021-2022 | 0 | 2 | -2 | 70 | 0 | 7 | 0 | 77 | 56 | 21 |
| 2022-2023 | 6 | 1 | 5 | 81 | 137 | 5 | 1 | 224 | 118 | 106 |
| Average | 1 | 2 | 0 | 48 | 33 | 5 | 4 | 90 | 82 | 9 |









MBR0065 Page 2 of 2 5/10/2024 0:27:09PM